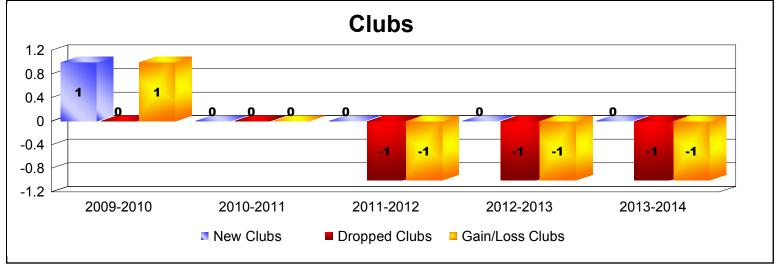
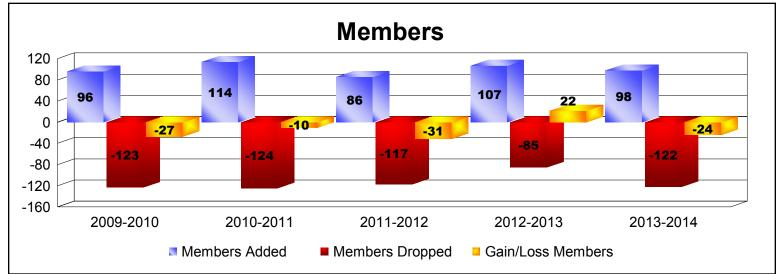
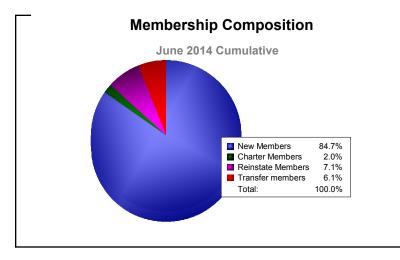
District 14 L

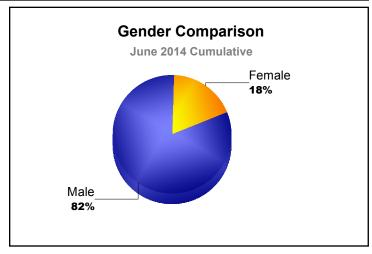
As of June 2014 Cumulative

Year	New Clubs	Dropped Clubs	Gain/ Loss Clubs	New Members	Charter Members	Reinstate Members	Transfer Members	Total Member Added	Total Members Dropped	Gain/ Loss Members
2009-2010	1	0	1	68	23	3	2	96	-123	-27
2010-2011	0	0	0	105	0	7	2	114	-124	-10
2011-2012	0	-1	-1	80	0	2	4	86	-117	-31
2012-2013	0	-1	-1	103	0	1	3	107	-85	22
2013-2014	0	-1	-1	83	2	7	6	98	-122	-24
Average	0	-1	0	88	5	4	3	100	-114	-14









MBR0065 Page 1 of 1 9/2/2014 12:32:07PM